## Wet channel seeding with passive pumping



### 1. Objective

Seed cells in a previously wetted channel of the OrganoPlate® (e.g. after channel coating or for tube-in-tube seeding, in which a second cell type is added to grow within a tubule of already existing cells).

### 2. Background

The underlying principle (illustrated in an OrganoPlate® 3-lane in Fig. 1) is that the surface tension of a droplet of 1-2  $\mu$ L is higher than that of 20-100  $\mu$ L of medium, thereby causing the droplet to retract and the cell suspension to be pulled in. As the channel is still pinned on one side, flow is suspended, and the cells can attach.

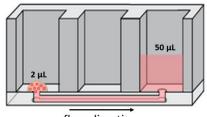
### 3. Materials

- 3-lane 400μm OrganoPlate® (MIMETAS, 4003-400-B)
- Repeating pipette for cell seeding. We recommend the Eppendorf® Multipette® M4 with the Eppendorf® Biopur® 0.1 mL tip (VWR #613-2067) or the Sartorius eLINE® electronic pipette (Sartorius, #735021) with corresponding Sartorius tips or with Eppendorf® ep Dualfilter tips (Eppendorf, 022491211 / 0030077512)
- Multichannel pipette (1200 μL or 300 μL)
- Multichannel tips
- Cell suspension (at desired concentration)
- Medium

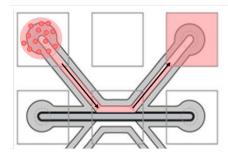
# 4. Procedure

- Aspirate liquid from all wells (excluding observation windows)
  - a. Make sure to thoroughly aspirate to avoid low amounts of liquid persisting around the inlets and outlets
- 2. If the **inlets** of the desired channels have been cultured with medium, they need to be washed once with PBS (see steps below). If not, proceed to step 3.
  - a. Dispense 50  $\mu$ L PBS on the **inlets** of the channel to be seeded
  - b. Aspirate dispensed PBS thoroughly
- 3. Dispense 50 µL medium on **outlets** of channel to be seeded

### Passive pumping



flow direction



**Figure 1.** Illustration of underlying principle of passive pumping seeding technique in an OrganoPlate® 3-lane.

## Wet channel seeding with passive pumping



- a. Do not add medium to inlets or outlets of other channels for now. This could introduce an adverse flow of liquid and/or cells during attachment
- 4. Dispense 1-2 μL cell suspension on **inlets** of the same channel
  - a. Check under the microscope whether the cell suspension has entered the channel. This step can potentially be repeated if initial seeding is not satisfactory by adding another 1-2  $\mu$ L droplet
- 5. Place the OrganoPlate® on its side in the MIMETAS plate stand (see Fig. 2) or flat in the incubator until cells have adhered
- 6. Dispense 50 µL medium on **inlets** of seeded channels
  - a. If desired, medium can now also be added to other channels (e.g. bottom channel perfusion for Caco-2)

#### 7. Start culture

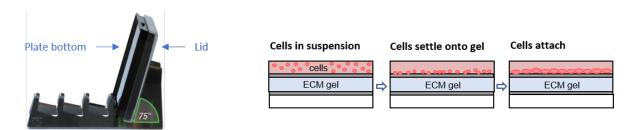


Figure 2: Incubate OrganoPlate® on the side to allow cells to attach to the ECM gel

### 5. References

<u>Van Duinen, V. et al.</u> (2019). Standardized and Scalable Assay to Study Perfused 3D Angiogenic Sprouting of iPSC-Derived Endothelial Cells In Vitro. JoVE.

## Wet channel seeding with passive pumping



## **MIMETAS** product list

Cat. No.	Product Name
MI-AR-CC-01	OrganoReady® Caco-2
9605-400-B	OrganoPlate® 2-lane
4004-400-B	OrganoPlate® 3-lane 40
6405-400-B	OrganoPlate® 3-lane 64
6401-400-B	OrganoPlate® Graft
MI-OFPR-S	OrganoFlow® S
MI-OFPR-L	OrganoFlow® L
MI-OT-1	OrganoTEER®

#### **Contact information**

For questions, please contact us through the e-mail addresses stated below

Purchasing: order@mimetas.com
Customer service: info@mimetas.com
Technical support: support@mimetas.com

#### **MIMETAS Europe**

J.H. Oortweg 19 2333 CH, Leiden The Netherlands

Phone: +31 (0)85 888 3161

#### **MIMETAS USA**

704 Quince Orchard Road Suite 260, MD 20878 Gaithersburg, USA +1 (833) 646-3827

### **MIMETAS Japan**

4F Tekko Building, 1-8-2 Marunouchi, Chiyoda-Ku Tokyo, 100-0005, Japan +81 3-6870-7235

This protocol is provided 'as is' and without any warranties, express or implied, including any warranty of merchantability or fitness for a particular purpose or assured results, or that the use of the protocol will not infringe any patent, copyright, trademark, or other proprietary rights. This protocol cannot be used for diagnostic purposes or be resold. The use of this protocol is subject to Mimetas' General Terms and Conditions of Delivery, Purchase and Use.

MIMETAS®, OrganoPlate®, OrganoFlow®, OrganoReady®, and OrganoTEER® are registered trademarks of MIMETAS BV. Cultrex® is a registered trademark of Trevigen, Inc. eLINE® is a registered trademark of Sartorius Biohit Liquid Handling Oy. Eppendorf® is a registered trademark of Eppendorf AG, Germany.